

BASE UNITS (standard height: 720) B300 B400 B500 B600 B800 B900 B700 B1000 1/2 door 1 door 1 door 1/2 door 2 door 2 door 2 door 2 door base base base base base base base base DRAWER UNITS (standard height: 720) DMC800 DMC450 DMC500 DMC600 DMC700 DMC900 1/2/3/4/5 1/2/3/4/5 1/2/3/4/5 1/2/3/4/5 1/2/3/4/5 1/2/3/4/5 drawer drawer drawer drawer drawer drawer CORNER BASE UNITS (standard height: 720) MISCELLANEOUS UNITS 600 W0600 B0600 CB1200-900 CB900 CB900-1200 under bench wall oven under bench 3 door 2 door 3 door microwave corner base tower oven corner base corner base 1 drawer 600 800 microwave microwave appliance appliance WALL UNITS (standard heights: 368, 460, 600, 720, 895) W700 W300 CW600 W400 W500 W600 1 door 1/2 door 2 door 2 door 1 door 1/2 door wall wall corner wall wall wall wall W800 W900 W1000 2 door 2 door 2 door

SIZES TO BE USED AS A GUIDE TO ASSIST WITH DESIGN - ALL SIZES CAN BE CUSTOMISED TO SUIT THE ROOM DIMENSIONS ALLOWANCES SHOULD ALSO BE MADE FOR INFILLS & END PANELS

wall

wall

wall

www.ezikit.com.au tel: 03 6229 9733 fax: 03 6229 9116 sales@ezikit.com.au

PANTRY / BROOM CUPBOARDS

(standard heights: 1960, 2080, 2255 + 145mm kick)

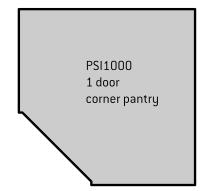












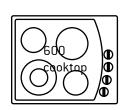
P800 2 door pantry broom

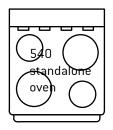


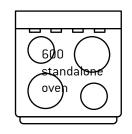
P1000 2 door pantry broom

APPLIANCES

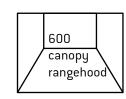
600 dishwasher cavity

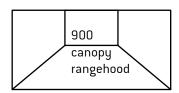






RANGEHOODS





SINKS

